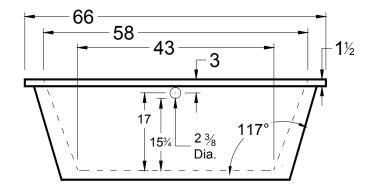
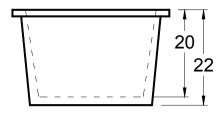
## AMERICH<sub>®</sub>



# $\begin{array}{c|c} 36 \\ 29 \\ 24 \\ 8 \frac{1}{24} \end{array}$





### DIMENSIONS

66" x 36" x 22" ( 1676 x 914 x 559 mm) Gallon to Overflow = 75 (Liters = 284)

### MATERIAL

Acrylic

### TUB FLOOR

Textured

UNDERMOUNT: No

## APPROVALS & COMPLIANCE



Americh products meet or exceed the following standards:

- Underwriters Laboratories (UL)
- Underwriters Laboratories Canada (cUL)
- Canadian Standards Association (CSA)
- ANSI Z124.1 ANSI A112-19.7
- ANSI A112.19.8

Contact Americh for additional approvals.

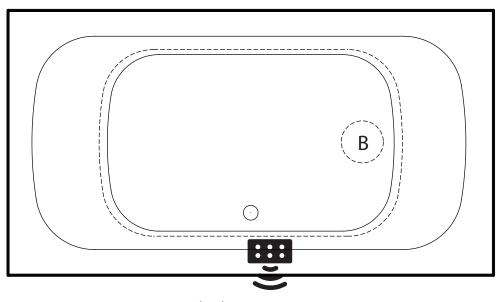
### STANDARD EQUIPMENT

- Americh Remote Control
- Integral Waste & Overflow with Polished Chrome trim

Note: Available with PB, PN, SN, ORB or WH trim at no additional charge if specified at time of order. (Requests after order is shipped are subject to \$75 charge for trim.)

### **OPTIONAL ACCESSORIES**

- Dual Color (Premium Color Upcharge)
- Pillows: 12" Angle
- Lo Profile Tub Edge
- Waste & Overflow Upgrades
- Linear Waste & Overflow



Airbath System III Blower must be remotely located (Diagram is required for custom blower connection locations)

### LEGEND





### **INSTALLATION TIPS**

• Install product according to Owners Manual and local codes.

• Hot water supply should be 65-75% of tub capacity or greater. Always consult your local plumber for recommendations as installations will vary.

### ELECTRICAL REQUIREMENTS

Americh recommends one 20 amp ground fault circuit interrupter (GFCI) for each power supply provided with the bathtub.